# Míele

# High quality laundry and washer disinfector solutions for dental practices

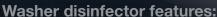
### from Eschmann and Miele

Quality is at the heart of everything Eschmann and Miele provide. All Miele products are designed, built and tested to operate in a busy commercial environment for a minimum of ten years. For example, for our laundry washers that's 30,000 cycles, which equates to 8 cycles a day, every day, for ten years. You would typically replace a domestic washing machine 6 times in that period for the same use.

Combined with Care & Cover service offering from Eschmann and Miele, you can have peace of mind that your equipment is compliant, running with optimal efficiency and minimal downtime.

Care & Cover provides all the technical support you need through our nationwide team of engineers, and includes unlimited breakdown cover, call-outs, parts and labour.





- Reliability and longevity
- ✓ Fast wash cycle times
- ✓ WRAS approved
- Large capacity, can fit up to 360 instruments
- Integrated water softener
- Quiet operation



#### Laundry washers and dryers features:

- ✓ Reliability and longevity
- ✓ Tested to 30,000 wash cycles
- Fast cycle times
- ✓ WRAS approved
- Stackable
- Easy to use



## Miele

#### Specifications: PG8581 washer disinfector



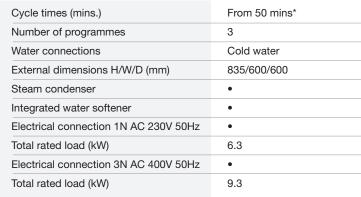



PG8581 Washer disinfector

#### With each PG8581 washer disinfector for dental practices, we include:

- 1 x A151 lower basket
- 1 x A102 upper basket
- 2 x E523 cassette racks

1 x detergent (5L), 1 x rinse aid (5L), 1 x pellet salt (10kg), 1 x additional instrument basket, 1 x washer disinfector log book, 1 x autolog cycle data manager and eLogbook







#### Specifications: Little Giant laundry washers and dryers







**Evolution PWM Little Giant PWM** 307 [EL DP] 507 [EL DV]



**Evolution Evolution** PDR 307 HP [EL] PDR 307 [EL]

WRAS	Cat 5	Cat 5
Honeycomb drum with perforated drum (rear panel)	•	•
Programme Packages	Household	Full suite1
Programme duration in minutes with cold water connection	59	59
Programme duration in minutes with cold and hot water connection	-	49
Hot water connection	-	•
Spin Speed	1,600	1,600
g factor	704	704
Tested operating hours	30,000	30,000
No. of cycles per day	Unlimited	Unlimited
Drainage type	Drain pump	Drain valve

Drum volume in I	130	130
Maximum evaporation capacity in I/hour	2.7	2.6
Energy consumption for Normal programme in kWh/kg	0.17	0.49
Programme Packages	Household	Household
Programme duration on Normal mixed fabrics (40% RM) in min	57	66
Tuvij ili ililii	37	00
Programmability	Programmable	Programmable
Programmability	Programmable	Programmable

#### Why Eschmann and Miele

Eschmann and Miele have worked in partnership for 20 years. The expertise and unrivalled service offering from Eschmann combines perfectly with the high quality and longevity of Miele products, providing reliable high quality solutions to our customers. To ensure complete peace of mind, we also offer our customers a range of preventative service and maintenance contracts together with a first class emergency repair response.

Eschmann Technologies Limited Eschmann House, 15 Peter Road, Lancing, West Sussex, BN15 8TJ United Kingdom t: +44 (0)1903 753322 e: info@eschmann.co.uk w: eschmann.co.uk



<sup>\*</sup> Without drying, depending on the load

<sup>1 -</sup> includes hygiene cycle which is compliant to HTM0104